

Dymax Light-Curing Technology

For more than 40 years, light-curing technology has allowed manufacturers to lower processing costs, produce higher quality products, and eliminate the use of harmful chemicals from the workplace. First introduced in the early 1980s for ink and thin coating applications, the technology has advanced tremendously over the last three decades, becoming the method of choice for many other industrial bonding, sealing, coating, potting, and tacking applications.

Light curing's popularity stems from its ability to deliver fast, durable bonds in seconds, on demand. Faster on-demand cures result in more efficient manufacturing processes by providing shorter cycle times, reduced labor costs, and reduced work-in progress. In addition to its efficiency, light-curing technology is also environmentally and worker friendly. It utilizes no explosive equipment, is associated with fewer health issues, and requires lower regulatory and disposal costs than other technologies.

Dymax has specialized in light-curing assembly solutions since the introduction of the technology. Today, we offer the broadest range of light-curable materials available and a complete line of conventional and LED light-curing equipment. Our light-curing equipment offers manufacturers safe, reliable curing in a number of different configurations including spot, flood, and conveyor systems.

About This Guide

This selector guide provides an overview of Dymax light-curing systems. Additional information for all systems is available on our website at dymax.com. For answers to your specific application questions, please contact our Application Engineering team. They are available to help recommend a light-curable material and design a dispensing and curing process for your specific application. Whenever possible, our Application Engineers will also conduct testing on your specific parts to ensure the chosen products meet all application requirements. If testing indicates our standard formulations or light-curing systems are not suitable, our Application Engineers can also help you find an alternative solution for your assembly process.



UV Broad-Spectrum & LED Spot-Curing Systems

Spot-cure systems deliver optimized curing energy to a very precise location. They can be used manually by an operator in a turnkey bench-top system or incorporated into a high-speed automated assembly line. They are ideal for curing small areas quickly in R&D laboratory environments as well as low- and high-volume production applications in the medical, industrial, electronics, automotive, and optical industries.

Dymax spot systems are worker friendly, utilizing an integral timed/manual closure control and typically requiring little external shielding. Dymax systems also feature a patented intensity adjustment feature which aids users in both validating and controlling the light-curing process. Dymax spot systems are designed with either arc lamp or LED energy sources.

Conventional Arc Lamp Spot-Curing Systems

Dymax multi-spectrum spot lamps cure using highpressure metal-halide lamps that produce light energy in the 300 to 450 nm range. These spot lamps can be equipped with rod lenses or single- or multiple-pole lightguides in various diameters (3, 5, and 8 mm) and lengths (up to 3 meters) for a variety of curing options.

LED Spot-Curing Systems

Dymax LED spot-curing systems generate curing energy using an array of surface-mounted LEDs instead of traditional metal halide or mercury bulbs. They are semiconductor energy sources that emit very discrete wavelengths of energy, resulting in a single, narrow, bellshaped emission spectrum.


These units offer cooler cures compared to traditional lamp-style curing systems as well as longer service life that eliminates lamp replacement and reduces maintenance costs, higher electrical efficiency and instant on/off capability that lowers operating costs, and "green" attributes that eliminate mercury and ozone safety risks and handling costs.


BlueWave® 200 Version 3.0

The BlueWave® 200 3.0 is a high-intensity, light-curing spotlamp system. This spot-curing lamp emits energy in the UVA and visible portion of the spectrum (300-450 nm) for light curing of adhesives, coatings, and encapsulants. Ideally suited for either manual or automated processes, the unit contains an integral shutter which can be actuated by a foot pedal or PLC and a universal power input (100-240 V, 50-60 Hz) that provides consistent performance at any voltage. A wide range of lightguides in various materials and configurations are available for use with this unit, providing application flexibility.

The BlueWave® 200's faceplate design features an improved operator interface with an easy-to-read LCD display. Also located on the faceplate is the unit's patented intensity adjustment control. This feature is important for validating an appropriate intensity range and maintaining that range during production. Users can manually adjust the unit's intensity to accommodate for bulb degradation and other factors that may affect intensity.

- Manual intensity adjustment, >17,000 mW/cm² initial
- Large, easy-to-read front panel LCD display
- Improved user interface for easier operation
- Extended exposure time settings to 9,999.9 seconds
- Controlled power-up sequence ensures proper temperature





BlueWave® 200 Version 3.0	41013 Unit Without Power Cord* 41014 Asian Version (Type G Plug) 41015 North American Version (115V Standard Plug)

^{*}The appropriate power cord is included for orders in Europe.

BlueWave® MX-150

This curing system provides manufacturers with the curing flexibility they need, in a smaller, more efficient design. The unit is comprised of two main parts, a controller with an easy-to-use touchscreen interface and a high-intensity LED emitter which is uniquely designed to offer higher, more consistent curing intensity than traditional spot-curing systems. Curing energy is created using an LED chip in the emitter, unlike traditional spotcure systems, where it is located in the controller. Locating the LED chip at the point-of-cure provides more consistent curing by addressing potential intensity loss caused by the use of long or bent lightguides.

With this new design, the system can be truly tailored to users' curing needs - allowing them to choose from three different wavelength LED emitters (365, 385, or 405 nm) so optimal cures are achieved. Users also have endless set up flexibility; for automated curing processes, the emitter can be easily mounted to robotic arms or further from the controller without fear of intensity variations. When used as a bench-top curing system, the unit can be paired with a stand and shielding or a Wolfstyle lightguide can be connected to the system for specialized applications.



- High intensity of up to 40 W/cm² for faster curing
- Touchscreen interface for easier operation
- Emitter design for set up flexibility and consistent intensity
- LED emitters in 365, 385, and 405 nm wavelengths
- Admin and production modes with the ability to save curing programs for repeated use
- Instant on/off for a more energy efficient unit with no warm-up period
- PLC interface that is easily incorporated into automated systems

A complete BlueWave* MX-150 system features a controller and an LED emitter. Components are sold separately. Wolf-style lightquides and other accessories can be added for specific applications. See pages 7 and 8 for additional accessories.

	PrimeCure® 385 nm	VisiCure® 405 nm	RediCure® 365 nm
LED Emitter*	42337	42338	42336
BlueWave® MX-Series 2-Channel Controller Only	43184 Unit with No Power Cord** 43186 Asian Version (Type G Plug) 43185 North American Version (115V Standard Plug)		
BlueWave® MX-Series 4-Channel Controller Only	 43181 Unit with No Power Cord* 43183 Asian Version (Type G Plug) 43182 North American Version (115V Standard Plug) 		
BlueWave® MX-MIM	43299 Machine Interface Module Only		
Accessories	36987 5-mm Lightguide Simulator 41148 Adjustable Taper Shoulder Focusing Lens (5 mm)		
Interconnect Cables	42287 Interconnect Cable Assembly (2 meter) 42889 Interconnect Cable Assembly (5 meter) 43010 Interconnect Cable Assembly (10 meter) 43011 Interconnect Cable Assembly (20 meter)		

^{*} Note: 5-mm lightguide simulator comes with every emitter **The appropriate power cord is included for orders in Europe.

BlueWave® QX4

The BlueWave® QX4 high-intensity spot-curing system features all the benefits of LED-curing technology in a smaller, more versatile unit. This system is comprised of a controller and up to four LED heads. LED heads are available in 365, 385, and 405 nm and can be outfitted with 3-, 5-, or 8-mm diameter focusing lenses. LED heads and focusing lenses can be used in any combination and can be controlled through the system's variable mode, a feature that allows each head to be individually programmed for intensity and cycle times. Individual exposure times and intensity settings can be set in 1% increments for each LED head, giving users maximum curing flexibility.

In addition to its curing flexibility, the system also features an easy-to-use control interface that allows flexibility in setup and use of the unit. The unit can be activated by front panel, foot pedal, or through an I/O interface connection, allowing it to be easily incorporated into automated systems.



- One controller controls up to four LED heads, which can be programmed independently
- LED heads in 365, 385, or 405 nm wavelengths
- Interchangeable/replaceable focusing lenses in 3-, 5-, and 8-mm diameters
- Instant on/off for a more energy efficient unit with no warm-up period
- Efficient LED-head temperature management
- PLC interface that is easily incorporated into automated systems

A complete BlueWave QX4 system features a controller and up to four LED heads/lenses. Each LED head must have a lens in order to operate properly. Components are sold separately.

	PrimeCure 385 nm	VisiCure® 405 nm	RediCure [*] 365 nm
LED Head	43162	43163	43161
Controller Only	41572 Unit with No Power Cord* 41573 Asian Version (Type G Plug) 41571 North American Version (115V Standard Plug)		
Lens Only	43164 3-mm Lens 43165 5-mm Lens 43166 8-mm Lens		
Accessories & Spare Parts	41563 0.5 M Extension 41564 1.0 M Extension 41565 1.5 M Extension 41566 2.0 M Extension 41548 North American Power Cord (115V Standard Plug) 41549 Asian Power Cord		

^{*}The appropriate power cord is included for orders in Europe.

Lightguides

Lightguides transmit UV and visible energy from a source mounted inside of a spot-curing unit to the curing area. When choosing a lightguide for your system, the following factors should be considered:

Length - Lightguides are commonly one meter long although other lengths are available.

Diameter - Single-pole lightguides are available with 3-mm, 5-mm, or 8-mm inside diameters. Although the 5-mm lightguide will register a higher intensity, the 8-mm lightguide provides more curing power (intensity x area) because a larger lightguide opening captures more of the light emitted from the bulb. Each pole of a multi-pole lightguide has an inside diameter of 3 mm.

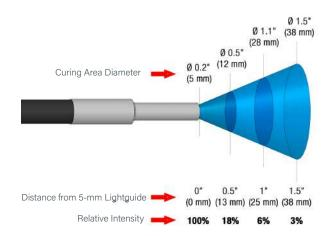
Multiple Poles - Light emitting from a spot lamp can be channeled through a single lightquide (single pole) or split between multiple lightguides (multiple poles). Each pole of a multi-pole lightguide emits equal intensity (typically ±10% for liquid-filled lightguides) and all share a common shutter. Both liquid-filled and quartz-fiber multi-pole lightquides are available from Dymax.

Connection - There are basically two types of connectors used in the spot lamp industry, "Wolf" and "D" connectors. Dymax provides lightguides with both connector types,

although "D" connectors are an industry standard and compatible with current Dymax lamp designs (older Dymax designs utilized "Wolf" connectors).

Curing Area/Intensity vs. Distance - The UV and visible light emitted from a lightguide diverges. As a result, intensity decreases and curing area increases with distance from the end of the light guide. The chart to the right describes this relationship clearly for the 5-mm liquid lightguide.

Curing Area/Intensity vs. Distance Using a 5-mm Lightguide



Part Number	Lightguide Description (all noted are liquid filled; quart	z fiber are also available)	Compatible Dymax Systems
5720	Single Pole	5 mm x 1 M	BlueWave® 75
5721	Single Pole	5 mm x 1.5 M	BlueWave® 200
5722	Single Pole	8 mm x 1 M	BlueWave® LED Prime UVA BlueWave® LED VisiCure®
38476	Two Pole	3 mm x 1 M	BlueWave® DX-1000
38477	Three Pole	3 mm x 1 M	BlueWave® DX-1000 VisiCure®
38478*	Four Pole	3 mm x 1 M	Compatible with All BlueWave® Spot Lamps
36619	Single Pole - Wolf Style	3 mm x 1 M	
37043	Two Pole - Wolf Style	3 mm x 1 M	
35101	Single Pole - Wolf Style	5 mm x 0.5 M	
35102	Single Pole - Wolf Style	5 mm x 1 M	
36238	Single Pole - Wolf Style	5 mm x 1.5 M	BlueWave® MX-150
38998	Single Pole - Wolf Style	5 mm x 2 M	
38676*	Four Pole - Extended Range	3 mm x 1.5 M	
38851*	Four Pole	3 mm x 1.5 M	
39791*	Four Pole - Fiber Optic	3 mm x 1 M	

^{*}Lightguide adapter conversion kit (PN 42932) required for use with BlueWave MX-150.

Accessories

Lightguide Mounting Stands

39700 Single Lightquide Mounting Stand

Utilizes a 24" flexible arm for mounting 3, 5, and 8-mm lightguides. This stand offers a 5" x 5" (127 mm x 127 mm) working area and allows repeatable, hands-free spot curing.

41325 Acrylic Lightguide Mounting Stand

Multiple lightguides can be securely mounted on this stand for repeatable, hand-free spot curing.

41595 Lightguide Stand Expansion Kit

Allows the Dymax acrylic lightguide mounting stand to hold up to four lightguide poles.



Single Lightguide Mounting Stand

Rod Lenses

Turn a spot into a flood lamp with shutter! A rod lens refocuses the UV light emitted from a spot lamp to create a very uniform (<5% variation) 2" x 2" (50.8 mm x 50.8 mm) or 5" x 5" (127 mm x 127 mm) curing area. These rod lenses attach to the UV light-curing spot system using an 8-mm lightguide (sold separately).

38699 Rod Lens, 2" x 2" (50.8 x 50.8 mm) Area 38698 Rod Lens, 5" x 5" (127 x 127 mm) Area



BlueWave® 200 with Rod Lens

Lightguide Terminators

Lightguide terminators can be attached to the end of a lightguide to help users get UV light to those difficult-to-reach locations.



Lightguide Simulators

A lightguide simulator can be used to accurately measure the direct light intensity from the system's energy source.

38408 Lightguide Simulator, 7-mm Diameter 36987 Lightguide Simulator, 5-mm Diameter

Emitter Stands & Shields

42390 BlueWave® MX-Series Mounting Stand

Mounting stand with adjustable height for a single MX-series emitter.

43019 BlueWave® MX-Series Single Emitter Mounting Kit Mounting adapter for attaching MX-series emitters.

43070 BlueWave® MX-Series Multi-Array Mounting Stand Accommodates up to 4 MX-series emitters.

42426 Single Emitter Mount for MX Controller


Securely mount one emitter to the side of the MX controller for configurations using a lightguide.

60868 Dual Emitter Mount for MX Controller

Securely mount up to two emitters to the side of the MX controller.

41395 Three-Sided Acrylic Shield

Compatible with the BlueWave® MX-150. A simple and cost effective three-sided shield that is removed manually.



UV Broad-Spectrum & LED Flood-Curing Systems

Flood-style curing systems usually provide moderate to high-intensity light. These units have the advantage of being able to cure a tray of parts, or parts with large bonded or coated areas. These kinds of lamps are commonly integrated into existing manufacturing processes by mounting them above high-speed assembly lines. Fairly deep cures can be achieved by these relatively inexpensive units at 10- to 30-second exposure times. Wide-area flood lamps are used successfully to cure substrates that are somewhat heatsensitive, such as certain plastics.

Dymax currently offers both broad-spectrum and LED flood curing systems to fit a wide variety of curing applications. Shutter assemblies, mounting stands, shields, and other accessories are available to order to create custom benchtop curing systems. CE marked units are available for manufacturers in Europe.

Broad-Spectrum Flood Lamps

Dymax broad-spectrum flood curing systems use moderateto high-intensity (105-225 mW/cm²) UV/visible light to cure UV light-curable adhesives, coatings, and inks in as little as 5-30 seconds. Systems are available with 5" x 5" (127 mm x 127 mm) or 8" x 8" (203 mm x 203 mm) curing areas. They come standard with a 400 watt metal-halide bulb but can be outfitted with longwave, shortwave, UV, and visible replacement bulbs to fit unique applications. All bulbs have a long service life and come with a 2,000 hour warranty.

LED Flood Curing Systems

Dymax LED flood lamp systems use high-intensity LEDs to cure a 5" x 5" (12.7 cm x 12.7 cm) area. Because these flood systems use a high-intensity LED as the curing source they produce faster cure times, more consistent frequency and intensity output, a cooler curing environment for thermally sensitive substrates, and longer bulb life than conventional arc lamps. Systems are available in three different wavelength arrays (365, 385, and 405 nm) so users can fully optimize the curing process between their light-curable material and the curing system. costs, and "green" attributes that eliminate mercury and ozone safety risks and handling costs.


EC-Series Flood Lamp Systems

EC-series flood-lamp systems are ideal for light curing large parts or curing many small parts simultaneously. With intensities ranging from 105-225 mW/cm², Dymax flood lamps are capable of curing most UV light-curable adhesives, sealants, and coatings, tack free in 30 seconds or less. These flood lamps can be incorporated into automated assembly systems or mounted onto conveyors. Dymax flood units can also be used as turnkey bench-top units (with optional shutters).

- Large curing area, 5" x 5" (12.7 cm) or 8" x 8" (20.3 cm)
- Adjustable lamp height
- 100% shielding with safety interlock kit
- Two bulb options: shortwave or longwave

	1200-EC	2000-EC	5000-EC
Typical Intensity Output, mW/cm ^{2*}	350	105	225
Curing Area	1" x 6" (2.5 x 15.2 cm)	8" x 8" (20.3 x 20.3 cm)	5" x 5" (12.7 x 12.7 cm)
Working Distance	2"-(6" (5.08 cm - 15.24 c	em)
Typical Degradation	<20% over 2,000 hours		
Power Requirements	90-264V, 47-63 Hz		

^{*} Measured with a Dymax ACCU-CAL™ 50 Radiometer (320-395 nm) at a lamp height of 3" using a standard metal halide bulb.



5000-EC Shown with ZIP™ Shutter & Light Shield



Modular 2000-EC Flood

System Options**	1200-EC	2000-EC	5000-EC
Modular (No Shielding or Shutter)	38110	38105	38100
With Mounting Stand	39930	39730	39830
With EC Light Shield	39920	39720	39820
With EC Light Shield & Manual Shutter	-	39723	39823
With EC Light Shield & ZIP™ Shutter	-	39721	39821

^{**}All part numbers include a North American power cord (120V plug)

ECE-Series Flood Lamp Systems

Dymax UV light-curing flood-lamp systems are ideal for light curing large parts or curing many small parts simultaneously. With intensities ranging from 105-225 mW/cm², Dymax flood lamps are capable of curing most UV light-curable adhesives, sealants, and coatings, tack free in 30 seconds or less. These flood lamps can be incorporated into automated assembly systems or mounted onto conveyors. Dymax flood units can also be used as turnkey bench-top units (with optional shutters).

- Large curing area, 5" x 5" (12.7 cm) or 8" x 8" (20.3 cm)
- Adjustable lamp height
- 100% shielding with safety interlock kit
- Two bulb options: shortwave or longwave
- Extended exposure time settings to 9,999.9 seconds
- Controlled power-up sequence ensures proper temperature

	ECE 2000	ECE 5000	
Typical Intensity Output*	105 mW/cm ²	225 mW/cm ²	
Curing Area	8" x 8" (20.3 cm)	5" x 5" (12.7 cm)	
Working Distance	2"-6" (5.08 cm - 15.24 cm)		
Typical Degradation	<20% over 2,000 hours		
Power Requirements	100-240 VAC, +/- Single Phase 50-60 Hz		

^{*} Intensity readings vary widely depending on the make and model of the radiometer. These intensities were measured with the ACCU-CAL™ 50 radiometer.



ECE 5000 Shown with ZIP™ Shutter & Light Shield



Modular ECE 5000

	ECE 2000 (8" x 8" (20.3 cm x 20.3 cm))	ECE 5000 (5" x 5" (12.7 cm x 12.7 cm))
Modular (No Shielding or Shutter)	40985 North American Version (120V Plug) 40995 Asian Version (Type G Plug) 40965 No Power Cord*	40925 North American Version (120V Plug) 40935 Asian Version (Type G Plug) 40915 No Power Cord*
With Mounting Stand	41170 North American Version (120V Plug) 41180 Asian Version (Type G Plug) 40920 No Power Cord*	41130 North American Version (120V Plug) 41140 Asian Version (Type G Plug) 40970 No Power Cord*
With ECE Light Shield	41190 North American Version (120V Plug) 41200 Asian Version (Type G Plug) 40870 No Power Cord*	41150 North American Version (120V Plug) 41160 Asian Version (Type G Plug) 40900 No Power Cord*
With ECE Light Shield & Manual Shutter	40810 North American Version (120V Plug) 40860 Asian Version (Type G Plug) 40790 No Power Cord*	40940 North American Version (120V Plug) 41100 Asian Version (Type G Plug) 40850 No Power Cord*
With ECE Light Shield & ECE ZIP™ Shutter	41040 North American Version (120V Plug) 41060 Asian Version (Type G Plug) 40830 No Power Cord*	41030 North American Version (120V Plug) 41050 Asian Version (Type G Plug) 40840 No Power Cord*

^{*}The appropriate power cord is included for orders in Europe.

BlueWave® AX-550 V2.0

The BlueWave® AX-550 combines a controller, emitter, and power supply into a compact, all-in-one LED flood-curing system. Eliminating the need for a large, traditional-style controller and bulky cables, this unit has a greatly reduced footprint and is easily integrated into automated processes.

The system features a large 5" x 5" (12.5 x 12.5 cm) curing area, which is controlled by an easy-to-navigate user interface with push-button controls or through a PLC interface. Dymax offers the system with three different wavelength emitters (365, 385, and 405 nm), which are field-upgradable by customers so they can switch to another wavelength easily if needed.

	RediCure° 365 nm	PrimeCure® 385 nm	VisiCure® 405 nm
Typical Intensity Output, mW/cm ^{2*}	650	800	800
Dimensions (H X W X D)	6.54" x 11.41" x 6.75" (166 mm x 290 mm x 171 mm)		
Curing Area	5" x 5" (12.5 cm x 12.5 cm)		
Power Requirements	100 – 240 VAC 50/60 Hz (Auto-Ranging)		

^{*} When measured at 25-mm distance with an ACCU-CAL™ 50-LED radiometer in flood mode.



- Large curing area, 5" x 5" (12.5 cm) active area
- All-in-one design for small footprint and no bulky cables
- User interface with touchscreen and rotary push button control
- Emitters available in 365, 385, and 405 nm wavelengths
- Unit can be used as a bench-top cure system or incorporated into an automated process or conveyor
- Direct-to-frame pre-drilled holes for stability and easy mounting and integration into automated systems
- PLC interface that allows for control and monitoring of power levels, exposure times/routines, and system health and safety lockout

	RediCure® (365 nm)	PrimeCure® (385 nm)	VisiCure® (405 nm)
Unit with North American Power Cord (120V Standard Plug)	60875	60878	60881
Unit with Asian Power Cord (Type G Plug)	60876	60879	60882
Unit Without Power Cord*	60877	60880	60883

^{*}The appropriate power cord is included for orders in Europe.

BlueWave® LED Flood

The BlueWave® LED Flood System offers high-intensity curing energy over a 5" x 5" (12.7 cm x 12.7 cm) area. Cure times in the 5-30 second range are typical when using Dymax lightcurable materials. This unit is simple to operate and can be used as a stand-alone system or easily integrated into automated assembly systems. Dymax offers the system with three different wavelength arrays (365, 385, and 405 nm) so users can fully optimize the curing process between their light-curable material and the curing system.

The BlueWave® LED Flood System offers all the benefits of LED light-curing technology including more consistent intensity, less energy consumption, a shutter-free design, instant on/off, and cooler curing temperatures.

	RediCure® 365 nm	PrimeCure® 385 nm	VisiCure° 405 nm
Typical Intensity Output, mW/cm ^{2*}	500	850	950
Dimensions (H X W X D)	Irradiator: 4.48" x 6.38" x 5.79" (19.0 cm x 16.2 cm x 14.7 cm) Power Supply: 4.5" x 13" x 18.25" (11.4 cm x 33.0 mm x 46.4 cm)		
Curing Area	5" x 5" (12.7 cm x 12.7 cm)		
Power Requirements	100 – 240 VAC 50/60Hz (Auto-Ranging)		

^{*} When measured at 25-mm distance with an ACCU-CAL™ 50-LED radiometer in flood mode.



- Large curing area, 5" x 5" (12.7 cm) active area
- More consistent frequency and intensity for better process control
- Greener technology no ozone generation, mercury free, & lower energy consumption than conventional lamps
- Shutter-free design for reliable operation with lower maintenance costs (no moving parts)
- LED flood array available in 365, 385, and 405 nm wavelengths
- Unit can be used as a bench-top cure system or incorporated into an automated process or conveyor

	RediCure® (365 nm)	PrimeCure® (385 nm)	VisiCure® (405 nm)
North American Version (120V Standard Plug)	41292	41287	41288
Asian Version (Type G Plug)	41289	41290	41291
Unit with No Power Cord*	41262	41261	41260

^{*}The appropriate power cord is included for orders in Europe.

BlueWave® MX-250

The BlueWave® MX-250 is comprised of two main parts, a controller with an easy-to-use touchscreen interface and a uniquely designed, high-intensity LED emitter. Curing energy is created using a micro-processor-controlled LED chip set in the emitter. The emitter provides a curing area of 50 mm x 50 mm but multiple systems can be grouped together to create larger curing pattern matrixes as needed.

This system's design allows it to be truly tailored to users' curing needs – allowing them to choose from three different wavelength LED emitters (365, 385, or 405 nm) and providing additional flexibility with the size and pattern of the active curing area. Users also have endless set up flexibility, as this system can be set up as a bench-top unit, or for automated curing processes, the emitter can be easily mounted to robotic arms or further from the controller without fear of intensity losses.

	RediCure* 365 nm	PrimeCure* 385 nm	VisiCure [*] 405 nm			
Typical Intensity Output, mW/cm ^{2*}	255	355	375			
Curing Area	1.97" x 1.97" (50 mm x 50 mm)					
Power Requirements	100 – 240 VAC ≈ 2.5 A, 50-60Hz					

^{*} Measured at 25-mm distance with an ACCU-CAL™ 50-LED radiometer.



- 1.97" x 1.97" (50 mm) curing area with the option for multiple systems to be grouped together to create larger curing patterns
- Touchscreen interface for easier operation
- Emitter design for set up flexibility and consistent intensity
- LED emitters in 365, 385, and 405 nm wavelengths
- Admin and production modes with the ability to save curing programs for repeated use
- Instant on/off for a more energy efficient unit with no warm-up period
- PLC interface that is easily incorporated into automated systems

A complete BlueWave* MX-250 system features a controller and an LED emitter. Components are sold separately. Other accessories can be added for specific applications. See page 15 for additional accessories.

	RediCure® (365 nm)	PrimeCure® (385 nm)	VisiCure® (405 nm)			
LED Emitter	42806	42807	42808			
BlueWave® MX-Series 2-Channel Controller Only	43184 Unit with No Power Cord* 43186 Asian Version (Type G Plug) 43185 North American Version (115V Stand					
BlueWave® MX-Series 4-Channel Controller Only	43181 Unit with No Power Cord* 43183 Asian Version (Type G Plug) 43182 North American Version (115V Standard Plug)					
BlueWave® MX-MIM	43299 Machine Interface Module Only					
Interconnect Cables	42287 Interconnect Cable Assembly (2 meter) 42889 Interconnect Cable Assembly (5 meter) 43010 Interconnect Cable Assembly (10 meter) 43011 Interconnect Cable Assembly (20 meter)					

^{*}The appropriate power cord is included for orders in Europe.

BlueWave MX-275

The BlueWave® MX-275 curing system is a high-intensity LED flood-curing system. Light energy is delivered in a line pattern instead of the traditional rectangular pattern. A single BlueWave® MX-275 emitter provides a 5 mm x 50 mm curing area, but when paired with a multichannel controller, up to four emitters can be used to produce a curing area as large as 5 mm x 200 mm.

BlueWave® MX-275 system emitters are available in three different wavelengths: 365, 385 and 405 nm. Emitters can be set up as a bench-top unit, on an array stand to create extended line patterns, or installed on automated curing processing equipment for maximum flexibility.

	RediCure* 365 nm	PrimeCure* 385 nm	VisiCure* 405 nm			
Typical Intensity Output, mW/cm ^{2*}	1,460	1,870	1,750			
Curing Area	0.20" x 1.97" (5 mm x 50 mm)					
Power Requirements	100 - 240 VAC ≈ 2.5 A, 50-60Hz					

^{*} Measured at a working distance of 10 mm using a Dymax ACCU-CAL™ 50-LED Radiometer with 3-mm aperture set to corresponding light measurement mode. This is preliminary intensity data for reference, tests using flood mode without an aperture will yield different results.



- Delivers high-intensity light energy in a line pattern
- 5 mm x 50 mm cure area can be scaled up by placing emitters side-by-side to provide a large, continuous band of UV LED energy
- Up to 5 mm x 200 mm cure area when paired with 4-channel controller
- Wavelength flexibility allows co-optimization of adhesive and curing system
- Can be set up as bench-top unit, on array stand, or in automated system for maximum flexibility
- Well-suited for conveyor applications where products move under light

A complete BlueWave® MX-275 system features a controller and an LED emitter. Each emitter requires an interconnect cable. Components are sold separately.

	RediCure® (365 nm)	PrimeCure® (385 nm)	VisiCure® (405 nm)			
Line Pattern LED Emitters	43094	43098	43102			
BlueWave® MX-Series 2-Channel Controller Only	43184 Unit with No Power Cord* 43186 Asian Version (Type G Plug) 43185 North American Version (115V Standard Plug)					
BlueWave® MX-Series 4-Channel Controller Only	 43181 Unit with No Power Cord* 43183 Asian Power Cord (Type G) 43182 North American Version (115V Standard Plug) 					
BlueWave® MX-MIM	43299 Machine Interface Module Only					
Interconnect Cables	43453 Interconnect Cable Assembly (12 inches) 42287 Interconnect Cable Assembly (2 meter) 42889 Interconnect Cable Assembly (5 meter) 43010 Interconnect Cable Assembly (10 meter) 43011 Interconnect Cable Assembly (20 meter)					

^{*}The appropriate power cord is included for orders in Europe.

Accessories

Dymax light-curing flood lamps can be outfitted with the shutters and shielding shown below. Additional shutters, enclosures, and accessories may be available.

Mounting Stands

41268 Standard Mounting Stand

A simple and cost effective mounting stand with adjustable height. Includes an acrylic back shield.


BlueWave® AX-550

43410 BlueWave® AX-550 Mounting Stand

Stand with acrylic back-shield. Includes mounting carriage PN 60036.

60036 BlueWave® AX-550 Mounting Carriage

Mounting carriage to mount the BlueWave® AX-550 on stand PN 41268.



BlueWave® AX-550 Mounting Stand

BlueWave® MX-Series

42909 Single Emitter Mounting Kit

Mounting adapter for attaching MX-series emitters.

42390 Single Emitter Mounting Stand

Mounting stand with adjustable height for a single MX emitter.



Single Emitter Mounting Stand

43019 Multiple Emitter Mounting Kit

Works with stand PN 41268.

43070 Multi-Emitter Stand with Acrylic Back Shield

Mounting stand with acrylic back shield for multiple MX emitters. Works with stand PN 41395.




Multi-Emitter Mounting Stand with Acrylic Back Shield

42426 Single Emitter Mount for MX Controller

Securely mount one emitter to the side of the MX controller.

60868 Dual Emitter Mount for MX Controller

Securely mount up to two emitters to the side of the MX controller.



Accessories

Shutters

Turning a bulb off and on between cycles is not practical since each off/on cycle shortens bulb life and requires a 5-minute warm-up period. A shutter, however, can be used to shield a flood system between cycles. Shutters control exposure time, reduce heat on the work surface, and shield operators from exposure to UV light. Dymax carries two types of shutters, ZIP™ and manual.

37863 ZIP™ Shutter (EC Floods)


Timed and manual modes. Foot pedal or PLC controlled.

40885 ZIP™ Shutter (ECE Floods)

Timed and manual modes. Foot pedal or PLC controlled.

35572 Manual Shutter (EC & ECE Floods)

Most cost-effective shutter system.



ZIP® Shutter (ECE Floods)

Shielding

Dymax offers several standard shielding options for flood lamps. All shields are 100% UVA blocking and visibly tinted.

41175 EC Flood Light Shield

360° shielding with lifting door and sliding curing shelf. Compatible with Dymax shutters.

40785 ECE Flood Light Shield

360° shielding with lifting door and sliding curing shelf. Safety Interlock feature included. Compatible with Dymax shutters.



ECE Flood Light Shield

41321 BlueWave® LED Flood Light Shield

360° shielding with a swing-up door and slide-out shelf. Not compatible with Dymax shutters.

Note: This light shield requires version 3.0 or greater Blue-Wave® LED flood software. Dymax can determine software version based on the BlueWave® LED flood serial number.

60419 BlueWave® AX-550 Light Shield


360° shielding with a swing-up door and slide-out shelf.

41395 3-Sided Acrylic Shield

A simple and cost effective 3-sided shield that is removed manually. Compatible with the BlueWave® LED Flood and BlueWave® MX-250 systems.



3-Sided Acrylic Shield





UV Broad-Spectrum & Conveyor Systems

Dymax UVCS-series conveyor systems are an ideal choice for manufacturers who need to cure light-curable adhesives, coatings, and inks on larger parts or on large quantities of smaller parts. Standard UVCS systems consist of a 12"-wide belt that can be outfitted with a variety of broad-spectrum and LED curing flood lamps. Conveyors outfitted with broad-spectrum flood lamps are available with standard metal halide (longwave UV), mercury (shortwave UV), or visible bulbs to accommodate various applications. Conveyors that utilize LED floods are available in 365, 385, and 405 nm curing wavelengths. Specialty conveyors are available for applications that require a wider belt or for parts that need to be cured from the sides and/ or the bottom.

All Dymax conveyor systems are designed to offer consistent, fast, and safe curing. The systems are extremely easy to use and keep users safe by offering complete shielding from UV light. Consistent belt transport speed, adjustable lamp height, and stable lamp intensity provide a consistent light-curing process for repeatable process and optimized throughput.

Custom Conveyor Systems

Looking for a wider conveyor, shorter conveyor, or one with more clearance? Dymax can custom design a conveyor to your specifications. Contact Dymax for more information on customized conveyors.

UVCS 2.0 Conveyors

The standard Dymax conveyor platform, the UVCS series, has a belt width of 12" (304.8 mm) and can be outfitted with a number of different UV light-curing systems. Belt speed is accurately measured using an optical encoder and displayed on a digital LCD. The UVCS series conveyors are completely shielded from UV light for user protection. The standard UVCS 2.0 conveyor is most commonly outfitted with Dymax 5000-EC or Fusion® F300S curing lamps.

- Multiple flood or focused-beam configurations available
- Up to 10" clearance available (with optional risers)
- Accurate belt speed (using an optical encoder)





	One 5000-EC Two 5000-ECs (CM)* (CM)*		Two 5000-ECs (FW)**		Four 5000-ECs (FW)**		One Fusion F300S (CM)*	Two Fusion F300S (FW)**		
North American Version (120V Standard Plug)	39060	39065	39070	39075	39080	39085	39100	39105	39150	39160
Asian Version (Type G Plug)		-		-		-	-		42006	42007
Conveyor Voltage	120V	220/230V	120V	220/230V	120V	220/230V	120V	220/230V	220/	230V
Amperage (With Lamps)	4.8A 2.4A		4.8A	2.4A	4.8A	2.4A	4.8A	2.4A	2.	4A
Belt Width					12	" (30 cm)				
Belt Speed		1-27 feet per minute								
Cure Width		6" (15 cm)			12" (30 cm)			6" (15 cm)	12" (30 cm)	
Lamp Adjustment Range					1.7" to 5.5"	(4.3 cm to 14	cm)			
Max. Parts Height				4.25" (10.8 cn	n) Adding	risers increas	ses to 10" (2	5.4 cm)		
Overall Dimensions (L x W x H) (Not Including Lamps)		50.5" x 29.8" x 16.4" (128 cm x 76 cm x 42 cm)								
Shipping Weight (With Crates & Lamps)		350-400 lbs. (159-181 kg)								
Crated Dimensions (LxWxH)				69" >	(44" x 29" (1	75 cm x 112 cn	n x 74 cm)			

^{*} CW (Center Mounted) - These conveyors have center-mounted lamps and are supplied with removable guides to channel parts into the middle 6" of conveyor.

^{**} FW (Full Width) - These conveyors have lamps that span the full width of the conveyor.

UVCS LED Conveyors with BlueWave® AX-550 V2.0 Flood Lamps

Dymax UVCS bench-top conveyor systems are designed for fast curing of adhesives, coatings, and inks that react in the UVA and/or visible spectral ranges. The conveyors can be outfitted with one of three different wavelength BlueWave® AX-550 LED flood lamps (365 nm, 385 nm, or 405 nm) and can accommodate up to four emitters. If two emitters are used, they can be mounted side-by-side or front-to-back for additional process flexibility.

All UVCS conveyors have adjustable belt speeds of 1 to 32 fpm, as well as adjustable lamp-to-belt distance to address a variety of application requirements. When combined, the UVCS conveyors' consistent intensity, fast curing, and adjustable line speeds create an optimized LED light-curing process that enables high throughput.



- 365, 385, or 405 nm emitters available
- Complete shielding from light
- Counterbalanced height adjustment mechanisms for ease of emitter-to-belt distance adjustments
- 1.5" minimum height with 4", 6", or 10" vertical clearance available

	1 En	nitter	2 Emitters				4 Emitters**	
Base Conveyor	43555	43559	43556 FW	43560 FW	43557 CM	43561 CM	43558	43562
Conveyor Voltage (VAC)	120V	220V	120V	220V	120V	220V	120V	220V
Emitter	60753 R 60752 Pr 60754 \	imeCure		60753 RediCui 60752 PrimeCu 60754 VisiCur	60753 RediCure (Order Qty 4) 60752 PrimeCure (Order Qty 4) 60754 VisiCure (Order Qty 4)			
Controller	609	60943 (Order Qty 2)					60943 (Order Qty 4)	
Cure Width*	5" (13 cm)		10" (25 cm) 5" (13			3 cm) 10" (25 cm)		5 cm)
Belt Width		12" (30 cm)						
Belt Speed		0.8 - 32.0 ft/min (0.3 - 9.7 m/min)						
Lamp Adjustment Range		1.5" - 4.5" (38 mm - 114 mm)						
Max. Parts Height	4.5" (10.8 cm)							
Overall Dimensions (L x W x H) (Not Including Lamps)		50.5" x 29.8" x 16.4" (128 cm x 76 cm x 42 cm)						

^{*} CW (Center Mounted), FW (Full Width)

UVCS LED Conveyors with BlueWave® LED Flood Lamps

Dymax LED light-curing conveyor systems offer consistent, fast, safe, and efficient LED curing of widths up to 10" in a 12" wide parts width platform. These conveyors are designed for curing LED-curable adhesives, coatings, and inks that react in the UVA and/or UVV spectral ranges.

Consistent line speed, lamp height, and intensity together provide a consistent curing process. These conveyors do not emit stray light and can be outfitted with up to four 365, 385, or 405 nm lamps positioned in either in-line or side-by-side configurations as required by the application.



- Consistent LED curing
- Complete LED shielding
- Adjustable lamp-to-belt distance
- Conveyor speeds of 1-32 feet per minute
- Integral cooling and vacuum hold-down


	1 LEC) Array	2 LED) Arrays	4 LED Arrays**			
North American Version (120V Standard Plug)	41343 RediCure® 41353 PrimeCure® 41363 VisiCure®	41345 RediCure® 41355 PrimeCure® 41365 VisiCure®	41344 RediCure® 41354 PrimeCure® 41364 VisiCure®	41346 RediCure® 41356 PrimeCure® 41366 VisiCure®	41995 RediCure® 41996 PrimeCure® 41997 VisiCure®	42003 RediCure® 42004 PrimeCure® 42005 VisiCure®		
Asian Version (Type G Plug)	-	41347 RediCure® 41357 PrimeCure® 41367 VisiCure®	-	41348 RediCure® 41358 PrimeCure® 41368 VisiCure®	-	42010 RediCure® 42011 PrimeCure® 42012 VisiCure®		
Conveyor Voltage (VAC)	120V	120V 230V		230V	120V	230V		
Amperage (With Lamps)	14.8A	8.4A	24.8A	14.4A	44.8A	26.4A		
Belt Width	12" (30 cm)							
Belt Speed			1-32 feet pe	er minute				
Cure Width*	5" (12.7 cm) 5" (12.7 cm) - CM 10" (25.4 cm) - FW		5" (12.7 cm)	5" (12.7 cm) - CM 10" (25.4 cm) - FW	5" (12.7 cm)	5" (12.7 cm) - CM 10" (25.4 cm) - FW		
Lamp Adjustment Range			1.7" - 5.5" (4.3	cm - 14 cm)				
Max. Parts Height		4.25" (10.8 cm)						
Overall Dimensions (L x W x H) (Not Including Lamps)		50.5" x 29.8" x 16.4" (128 cm x 76 cm x 72 cm)						
Shipping Weight (With Crates & Lamps)	450 - 500 lbs. (204 - 227 kg)							
Crated Dimensions (L x W x H)	72" x 52" x 31" (183 cm x 132 cm x 79 cm)							
Retro-Fit Kits (Change an UVCS using an EC Flood Lamp to LED)	41340 -							

^{*} CW (Center Mounted) - These conveyors have center-mounted lamps and are supplied with removable guides to channel parts into the middle 6" of conveyor. FW (Full Width) - These conveyors have lamps that span the full width of the conveyor.

^{**} Requires additional validation prior to order acceptance.

Edge-Carry Conveyor

Dymax Edge-Carry conveyors are designed for efficient curing of UV and/or visible light-sensitive adhesives, inks, and coatings. These conveyors can be outfitted with a variety of lamp configurations to address a variety of application specific requirements. They offer complete shielding from UV light and consistent cure times. Configuration options allow flexibility when defining intensity requirements to keep operating costs to a minimum. Standard height clearance is 0.75" across the entire 18" width, which is ideal for low profile parts such as PCBs, and up to 6 inches across a 13.75" width, which can be increased to either 8" or 12" with optional risers installed.



- Multiple flood or focused-beam configurations available
- Chain rail width is easily adjusted to accommodate parts widths up to 12"
- Adjustable lamp-to-part distance

				500	00-EC				2000/	/1200-EC	Fusio	on F300
	1 Lan	ıр, СМ*	2 Lam	2 Lamps, CM*		2 Lamps, FW*		4 Lamps, FW*		1 Lamp, CM*		2 Lamps, FW*
Part Number	40324	40328	40325	40329	40326	40275	40327	40331	40334 40335	40332 40333	40336	40280
Conveyor Voltage	120V	230V	120V	230V	120V	230V	120V	230V	115 or 208-240V 208-24			-240V
Amperage (With Lamps)	9.6A	4.8A	17.6A	8.8A	17.6A	8.8A	33.6A	16.8A	TBD	TBD	16A	32.6A
Max. Chain Spacing		18" (45.7 cm)										
Conveyor Speed		1-32 feet per minute										
Cure Width		6" (15	5 cm)		12" (30 cm)			9" (2	3 cm)	6" (15 cm)	12" (30 cm)	
Lamp Adjustment Range		3.5" - 7.3" (8.9 cm - 18.5 cm)										
Max. Parts Height		6.25" (15.86 cm)										
Overall Dimensions (L x W x H) (Not Including Lamps)		59" x 35" x 39.5" (150 cm x 89 cm x 100 cm)										
Shipping Weight (With Crates & Lamps)	390 lbs.	390 lbs. (177 kg) 410 lbs. (186 kg) 450 lbs. (204 kg) 390 lbs. (177 kg) 475 lbs. (215 kg)								580 lbs. (263 kg)		

^{*} CW (Center Mounted) - These conveyors have center-mounted lamps and are supplied with removable guides to channel parts into the middle 6" of conveyor. FW (Full Width) - These conveyors have lamps that span the full width of the conveyor.

UVCS SideCure Conveyor

The UVCS SideCure conveyor system is designed for the UV curing of adhesives and coatings from the sides and/or top. The SideCure conveyor can be outfitted with up to eight 5000-EC UV curing flood lamps that offer complete shielding from UV light and consistent exposure times. The conveyor's 12" wide belt and 5" high side-curing capability makes the SideCure a very versatile UV curing solution. The SideCure conveyor is ideal for masking, medical, and electronic applications where 180° UV curing is required.



- Left, right, and top curing capability
- Adjustable top lamp height and side lamp position
- Accurate digital belt control and readout
- Controlled and consistent cure times
- Accepts parts up to 36" x 12" x 7" (L x W x H)

Lamps (SideCure 5000-ECs PN 39798)	Up to eight			
Part Number	39767	39766		
Conveyor Voltage	115V	220/230V		
Amperage (With Lamps)	1.6A	0.9A		
Belt Width	12" (30 cm)			
Belt Speed	1-27.5 feet per minute			
Cure Width	6" (15 cm) or 12" (30 cm) depending upon number and orientation of lamps			
Lamp Adjustment Range	Top Lamps: From 6.25" to 9" off the belt (16 cm to 23 cm) Side Lamps: From 3.5" to 6" off center (9 cm to 15 cm)			
Max. Parts Height	7" (17.8 cm)			
Overall Dimensions (L x W x H) (Not Including Lamps)	51" x 30" x 21.5" (130 cm x 76 cm x 55 cm			
Shipping Weight (With Crates & Lamps)	450-500 lbs. (204-227 kg)			
Crated Dimensions (L x W x H)	72" x 52" x 31" (183 cm x 132 cm x 79 cm)			

WIDECURE® Conveyor

The WIDECURE® conveyor system is designed to offer consistent, fast, and safe curing. Equipped with a 25" (63.5 cm) wide belt, this system is ideal for curing light-curable materials on larger parts, or larger quantities of smaller parts. It can be outfitted with either a longwave (metal halide, UVA/Visible) bulb or a shortwave (mercury, UVB/UVC) bulb and delivers up to 700 mW/cm² of curing energy.

Designed to help manufacturers build a more reliable cure process, the WIDECURE allows users to easily control various curing parameters through a touch-screen control panel. This feature gives users greater curing flexibility and enables them to tailor the curing conditions to their specific application. The system's tightly controlled belt speed and minimal bulb degradation also allow better control over cure. This provides repeatable curing profiles and a more reliable process with less risk of variance.



- 25" (63.5 cm) wide belt with 24" (61 cm) curing width
- Touchscreen control panel
- Line speeds from 4-30 fpm, adjustable in 0.1 fpm increments
- Easily adjustable lamp-to-belt distance (4"-24")
- Integral vacuum hold-down and cooling system

WIDECURE® UV Light-Curing Convey	WIDECURE' UV Light-Curing Conveyor System				
Part Number	41245-L Standard WIDECURE Conveyor where belt travels left-to-right 41245-R Optional WIDECURE Conveyor where belt travels right-to-left*				
Conveyor Voltage	480V				
Amperage (With Lamps)	30A				
Belt Width	25" (63.5 cm)				
Belt Speed	Adjustable 4 - 30 feet per minute				
Cure Width	24" (61 cm)				
Lamp Adjustment Range	4" to 24" (10.16 cm to 61 cm)				
Max. Parts Height	18" (45.7 cm)				
Overall Dimensions (L x W x H) (Not Including Lamps)	113.5" x 46" x 76" (288.3 cm x 116.8 cm x 193 cm)				
Shipping Weight (With Crate)	1,700 lbs. (771 kg)				
Crated Dimensions (L x W x H)	120" x 56" x 90" (305 cm x 142 cm x 229 cm)				

^{*} Requires modification charge and additional lead-time.

Accessories

Carts

39215 Transportation Cart

Easily move your conveyor with one of these durable, rolling carts.



Replacement Bulbs

38560 Metal-Halide Bulb (Standard, UVA, Longwave)

For use with UVCS, SideCure, & Edge-Carry conveyors outfitted with Dymax EC-series flood lamps.

36970 Mercury Bulb (UVB, Shortwave)

For use with UVCS, SideCure, & Edge-Carry conveyors outfitted with Dymax EC-series flood lamps. These bulbs are primarily designed for curing UV inks and cationic epoxies.

36658 Visible Bulb

For use with UVCS, SideCure, & Edge-Carry conveyors outfitted with Dymax EC-series flood lamps. The bulbs are primarily designed for curing UV/visible curing adhesives through UV-blocked, but transparent substrates.

36399 "D" Bulb (Standard)

For use with UVCS, SideCure, & Edge-Carry conveyors outfitted with Fusion lamps.

Replacement Bulbs

36441 "H" Bulb

For use with UVCS, SideCure, & Edge-Carry conveyors outfitted with Fusion lamps. These bulbs are primarily designed for curing UV inks and cationic epoxies.

38146 "V" Bulb

For use with UVCS, SideCure, & Edge-Carry conveyors outfitted with Fusion lamps. The bulbs are primarily designed for curing UV/visible curing adhesives through UV-blocked, but transparent substrates.

41247 Metal-Halide Bulb

For use with WIDECURE conveyors

41246 Mercury Bulb

For use with WIDECURE conveyors

Belts

41248 Replacement Belt for WIDECURE Conveyor



Radiometers for Spot, Flood, and Conveyor Systems

Radiometers measure the intensity of energy at specific wavelengths. UV light is, by definition, not visible to the human eye, so a radiometer is required to determine the amount of UV energy. The ability to measure light intensity is useful for three reasons:

- Maintaining a light-curing process A radiometer can measure whether a light-curing system is providing intensity above the "bulb change" intensity. A radiometer is to a light-curing process what a thermometer is to a heatcuring process.
- Providing a worker-friendly light-curing process -A radiometer is required to determine if any UV light is reaching operators or bystanders.
- Measuring transmission rates through substrates A radiometer can be used to measure the transmission rates of various wavelengths through substrates that absorb UV and/or visible light. To assure an effective curing process it is critical to measure the light intensity reaching the lightcurable material below the intervening substrate.

Dymax ACCU-CAL™ Radiometers

Dymax offers ACCU-CAL™ radiometers for spots, floods, and conveyors. Kits for spot lamps include the complete radiometer with 3, 5, and 8-mm lightguide adapters and a lightguide simulator. Adapter kits are available separately for users who have an existing flood/conveyor kit and need to use it for spot systems. All radiometer kits include a storage/carrying case. ACCU-CAL™ radiometers are calibrated to measure either UV-A (320-390 nm), LED (~ 350-450 nm), or visible (395 nm to 465 nm) light intensity.

Radiometer Calibration

To ensure accurate readings, radiometers should be periodically calibrated. Calibration requirements differ from one model to another but calibration is typically required every six or twelve months. Please refer the Dymax Radiometer Calibration Schedule, available for download on our website, for the calibration requirements for your specific radiometer model. Calibration services are available through Dymax and can be scheduled by submitting the Calibration Request Form found on the dymax website or by contacting your local Dymax Customer Support Team.

ACCU-CAL™ 50

The ACCU-CAL™ 50 radiometer is simple to operate and offers repeatable measurement of UV light. The ACCU-CAL™ 50 can measure UV light emitted from lightguides (3, 5, and 8 mm), UV flood systems, and UV conveyors. With a spectral sensitivity from 320 to 395 nm (UVA), the ACCU-CAL™ 50 measures intensities from 1 mW/cm² to 40 W/cm². A specially designed photo-sensor assembly protects the photo-sensor from the high temperatures sometimes associated with today's high intensity UV spot lamps.

39561 ACCU-CAL™ 50 for flood lamps and conveyors Complete radiometer (without lightguide adapters or lightguide

simulator*); includes storage/carrying case.

39560 ACCU-CAL™50 for spots, floods, and conveyors Complete radiometer with lightguide adapters (3, 5, and 8 mm) and lightguide simulator*; includes storage/carrying case.



- Spectral sensitivity of 320-395 nm
- 12 month calibration cycle
- Can be used to test spot or flood lamps, as well as conveyor systems
- Set screw locks lightguide in place
- PTB and NIST traceable

ACCU-CAL™ 50V

The ACCU-CAL™ 50V radiometer is simple to operate and offers repeatable measurement of visible light. The ACCU-CAL™ 50V can measure visible light energy emitted from lightguides (3, 5, and 8 mm), flood systems, and conveyors. With a spectral sensitivity from 400 to 470 nm (blue portion of the visible spectrum), the ACCU-CAL™ 50V measures intensities from 1 mW/cm² to 40 W/cm². A specially designed photo sensor assembly protects the photo sensor from the high temperatures sometimes associated with today's high-intensity spot lamps.

40044 ACCU-CAL™ 50V for flood lamps and conveyors Complete radiometer (without lightguide adapters or lightguide simulator*); includes storage/carrying case.

40043 ACCU-CAL™ 50V for spots, floods, and conveyors Complete radiometer with lightguide adapters (3, 5, and 8 mm) and lightguide simulator*; includes storage/carrying case.



- Spectral sensitivity of 400-470 nm (visible)
- 12 month calibration cycle
- Can be used to test spot or flood lamps, as well as conveyor systems
- Set screw locks lightguide in place
- PTB and NIST traceable

^{*}A lightguide simulator is used to measure direct spot lamp intensity (required to calculate lightguide transmission)

ACCU-CAL™ 50-LED

The ACCU-CAL™ 50-LED radiometer is simple to operate and offers accurate measurement of curing energy. The ACCU-CAL™ 50-LED can measure energy levels emitted from lightguides (3, 5, and 8 mm), BlueWave QX4 LED heads, LED flood lamps, and line-pattern curing systems. A spectral sensitivity range of 350 - 450 nm and intensity measurement from 1 mW/cm² to 40 W/cm², makes this unit ideal for measuring LED curing source energy levels. A specially designed photo-sensor assembly provides repeatable measurements and protection from high temperatures associated with some LED systems on the market.

40505 ACCU-CAL™ 50-LED for LED spot and flood units

Complete radiometer with 3, 5, and 8 mm lightguide adapters, lightguide simulator*, and an optical adapter for use with the BlueWave QX4 and BlueWave MX-275; includes storage/ carrying case.

40519 - ACCU-CAL™ 50-LED for LED floods and conveyors

Complete radiometer (without lightquide adapters or lightquide simulator*); includes storage/carrying case.

39554 Flood-to-Spot Adapter Kit

Kit includes three lightguide adapters (3, 5, and 8 mm) and a lightguide simulator.

42218 BlueWave QX4 Optic Adapter Upgrade Kit

Kit includes the optic adapter and updated software and calibration for an existing radiometer. The customer's radiometer must be returned to Dymax for programming and calibration.

43383 Line Optic Adapter Upgrade Kit for the BlueWave QX4 and BlueWave MX-275

Kit includes the optic adapter and updated software to allow your radiometer to measure line-pattern systems. It also includes calibration for your existing radiometer. The customer's radiometer must be returned to Dymax for programming and calibration.



- Spectral sensitivity of 360-450 nm
- 12 month calibration cycle
- Can be used to test spot or flood lamps, as well as conveyor systems
- Set screw locks lightguide in place
- PTB and NIST traceable

^{*}A lightguide simulator is used to measure direct spot lamp intensity (required to calculate lightguide transmission)

ACCU-CAL™ 160

The ACCU-CAL™ 160 radiometer is available in both a UV and LED model and can measure UV or LED light up to 10 W/cm² emitted from stationary light-curing flood lamps or lamps used in conveyorized processes. This radiometer can be used to determine intensity (measured in mW/cm²) or total energy as derived from intensity and exposure time (measured in mJ/cm²). The ACCU-CAL™ 160 offers a number of improved features and benefits including a longer calibration cycle (12 months instead of 6), an easier-to-use set-up screen, and a graphical display that is clearer and easier-to-read. The unit is simple to operate and can be controlled via four buttons on the faceplate. Measurement results are displayed on the integrated LCD display or transmitted by the USB interface to a computer. A data download kit is included with each radiometer at no charge and downloads easily into Microsoft Excel.

41590 ACCU-CAL™ 160 UVA

41585 ACCU-CAL™ 160 LED




- LED or UVA models available
- Spectral sensitivity of 328-382 nm (UVA model) or 350-460 nm (LED model)
- 12 month calibration cycle
- +/- 0.5 accuracy
- Clear, easy-to-read graphical display
- For use with flood lamp or conveyor systems

^{*}A lightguide simulator is used to measure direct spot lamp intensity (required to calculate lightguide transmission)

Equipment Try-To-Buy Program

Take advantage of the opportunity to evaluate our light-curing systems for two weeks free of charge through our Try-To-Buy Program. This program is a low-risk way to evaluate Dymax equipment in your application. After the two week trial period, rental of the unit will be billed on a monthly basis. Typically after 6 payments the system is yours to keep. An assortment of spot lamps, flood lamps, and focused-beam lamps have been allocated for this program for your in-house evaluation. Contact Dymax Customer Support for more information on this program.





www.dymax.com

Americas

USA | +1.860.482.1010 | info@dymax.com

Europe

Germany | +49 611.962.7900 | info_de@dymax.com Ireland | +353 21.237.3016 | info_ie@dymax.com

Asia

 $\label{eq:sigmapore} Singapore \ | +65.67522887 \ | info_ap@dymax.com \\ Shanghai \ | +86.21.37285759 \ | dymaxasia@dymax.com \\ Shenzhen \ | +86.755.83485759 \ | dymaxasia@dymax.com \\ Hong Kong \ | +852.2460.7038 \ | dymaxasia@dymax.com \\ Korea \ | +82.31.608.3434 \ | info_kr@dymax.com \\ \\ Korea \ | +82.31.608.3434 \ | info_kr@dymax.com \\ \\ Korea \ | +82.31.608.3434 \ | info_kr@dymax.com \\ \\ Korea \ | +82.31.608.3434 \ | info_kr@dymax.com \\ \\ Korea \ | +82.31.608.3434 \ | info_kr@dymax.com \\ \\ Korea \ | +82.31.608.3434 \ | info_kr@dymax.com \\ \\ Korea \ | +82.31.608.3434 \ | info_kr@dymax.com \\ \\ Korea \ | +82.31.608.3434 \ | info_kr@dymax.com \\ \\ Korea \ | +82.31.608.3434 \ | info_kr@dymax.com \\ \\ Korea \ | +82.31.608.3434 \ | info_kr@dymax.com \\ \\ Korea \ | +82.31.608.3434 \ | info_kr@dymax.com \\ \\ Korea \ | +82.31.608.3434 \ | info_kr@dymax.com \\ \\ Korea \ | +82.31.608.3434 \ | info_kr@dymax.com \\ \\ Korea \ | +82.31.608.3434 \ | info_kr@dymax.com \\ \\ Korea \ | +82.31.608.3434 \ | info_kr@dymax.com \\ \\ Korea \ | +82.31.608.3434 \ | info_kr@dymax.com \\ \\ Korea \ | +82.31.608.3434 \ | info_kr@dymax.com \\ \\ Korea \ | +82.31.608.3434 \ | info_kr@dymax.com \\ \\ Korea \ | +82.31.608.3434 \ | info_kr@dymax.com \\ \\ Korea \ | +82.31.608.3434 \ | info_kr@dymax.com \\ \\ Korea \ | +82.31.608.3434 \ | info_kr@dymax.com \\ \\ Korea \ | +82.31.608.3434 \ | info_kr@dymax.com \\ \\ Korea \ | +82.31.608.3434 \ | info_kr@dymax.com \\ \\ Korea \ | +82.31.608.3434 \ | info_kr@dymax.com \\ \\ Korea \ | +82.31.608.3434 \ | info_kr@dymax.com \\ \\ Korea \ | +82.31.608.3434 \ | info_kr@dymax.com \\ \\ Korea \ | +82.31.608.3434 \ | info_kr@dymax.com \\ \\ Korea \ | +82.31.608.3434 \ | info_kr@dymax.com \\ \\ Korea \ | +82.31.608.3434 \ | info_kr@dymax.com \\ \\ Korea \ | +82.31.608.3434 \ | info_kr@dymax.com \\ \\ Korea \ | +82.31.608.3434 \ | info_kr@dymax.com \\ \\ Korea \ | +82.31.608.3434 \ | info_kr@dymax.com \\ \\ Korea \ | +82.31.608.3434 \ | info_kr@dymax.com \\ \\ Korea \ | +82.31.608.3434 \ | info_kr@dymax.com \\ \\ Korea \ | +82.31.608.3434 \ | info_kr@$

©2020-2021 Dymax Corporation. All rights reserved. All trademarks in this guide, except where noted, are the property of, or used under license by, Dymax Corporation, U.S.A.

Technical data provided is of a general nature and is based on laboratory test conditions. Dymax does not warrant the data contained in this bulletin. Any warranty applicable to the product, its application and use, is strictly limited to that contained in Dymax's standard Conditions of Sale. Dymax does not assume responsibility for test or performance results obtained by users. It is the user's responsibility to determine the suitability for the product application and purposes and the suitability for use in the user's intended manufacturing apparatus and methods. The user should adopt such precautions and use guidelines as may be reasonably advisable or necessary for the protection of property and persons. Nothing in this bulletin shall act as a representation that the product use or application will not infringe a patent owned by someone other than Dymax or act as a grant of license under any Dymax Corporation Patent. Dymax recommends that each user adequately test its proposed use and application before actual repetitive use, using the data contained in this bulletin as a general guide. SG014 4/23/2021